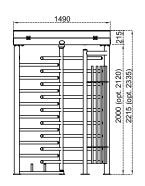
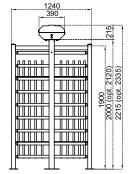
CAME T ÖZAK

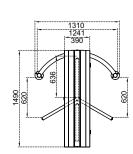
TECHNICAL SPECIFICATIONS



Dimensions (mm)







Technical Features

Place of Use	Indoors, outdoors	
Operating Temperature, Humidity	-20°C/+68°C (opt50°C with heater positive), RH 95% non-condensing.	
Operating Intensity	100%, 7/24 use.	
	Built on main carriers and supported with pipe beams on sides, consisting of waterproof and protected top lid with damper for safety. Can be completely disassembled.	

Three-section rotor (120°), each having 9 (10 in optional 2120 mm clear passage height) one by one demountable arms. Complies with UK H&S regulation of ≤98 mm gap between upright profiles.

Combination options with different material choices:

Body /	Arm	Features
--------	-----	-----------------

	BTX 300 N1	BTX 300 N1-25	BTX 300 N1-100
Body	Electrostatic powder coating on hot-dip galvanized steel	Electrostatic powder coating on hot-dip galvanized steel	304 grade (opt. 316 grade) stainless steel
Arms	Electrostatic powder coating on hot-dip galvanized steel, Ø42x2,5 mm.	304 grade (opt. 316 grade)* stainless steel, Ø40x2,0 mm.	304 grade (opt. 316 grade)* stainless steel, Ø40x2,0 mm.

modules, limiter, 2120 mm clear passage height, mechanics compartment accessibility from the ceiling, trombone arms, different color

(*) Finishing: Satine brushed (opt. electrostatic powder coating on stainless steel).

Indicators / Illumination	Status - Direction Indicators: 🚳 🧶 LED, standard/LED passageway illumination standard.			
Dower	Operating Voltage : 110/220V AC 50/60 Hz. (±10%), 24V DC.			
Power	Consumption : ~8,1W at stand-by, during passage ~7,6W (varies according to the options and accessories used).			
	System operates bi-directionally (entry-exit).			
Operating Modes	Operation modes can be changed through dip switch, IOS and/or android app.			
	Entry - exit controlled Entry controlled, exit free Entry free, exit controlled			
	Single input both directions use Entry - exit free			
Operating System	Electromechanical manual operation (opt. electromechanical motorized operation).			
	All functions, parameters and operating modes can be changed through the control board (microprocessor controlled), IOS and/or android			
	app. Firmware can be updated.			
	All past function updates and changes are kept in the server and records can be traced. All inputs are enter counter protected. Google Play			
Control System	All inputs are opto-coupler protected.			
	Controllable by dry contact (ground control).			
	Compatible with all kinds of access control device.			
	Optional RS232, RS485 or TCP/IP module is available.			
	Passage capacity (manual) : max. 48 cycle/min. Nominal : ~25 pass/min.			
Flow Rate	Passage capacity (motorized): max. 40 cycle/min. Nominal: ~20 pass/min.			
	(nominal passage rate can change depending on the access control system utilized)			
Emergency Mode	System allows free passage (entry-exit) in both directions (fail safe). Works compatible with fire warning and similar systems. At the end of			
	an emergency situation, system returns to its normal operating mode.			
Power-off Situation	System allows free passage (entry-exit) in both directions (fail safe). Optionally, can be set (fail secure) as; entry-exit locked, entry free-exit			
	locked, or entry locked-exit free. Free passage in chosen direction by manual override key in fail secure option is available.			
Weight	~190 kg			
	Motor driven unit, wireless remote control (receiver-transmitter), manual control, manual override key (with fail secure option), counter			
Optional Features and	(with/without reset), card reader mounting bracket, passage completion sensor, contactless passage sensor (for motorized models),			
Accessories neater positive, canopy, bottom plate (standard or for forklift handling), battery back-up, 316 grade stainless steel, RS23				
	modules limiter 2120 mm clear passage height, mechanics compartment accessibility from the coiling, trembone arms, different color			